





## CERTIFICATE OF ANALYSIS

License #: 0000020LCVT89602592

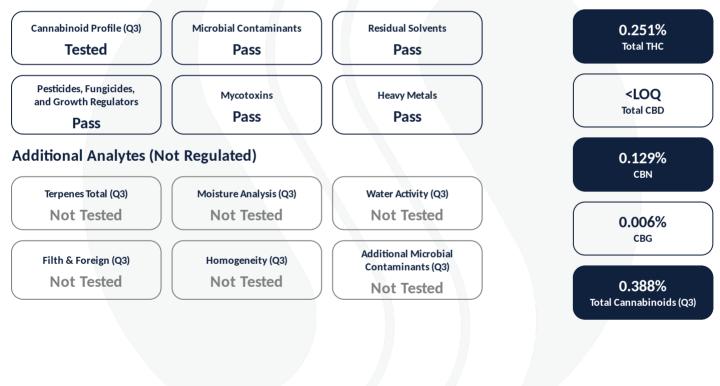
## WYLD Elderberry 100mg THC : 50mg CBN

Batch #: AZ EB B124 Strain: Indica Parent Batch #: 240503-002SG Production Method: Coconut Oil Harvest Date: 02/10/2024 Received: 08/07/2024 Sample ID: 2408SMAZ1024.3112 Amount Received: 40.6 g Sample Type: Soft Chew Sample Collected: 08/07/2024 11:30:00 Manufacture Date: 08/06/2024 Published: 08/12/2024



## **COMPLIANCE FOR RETAIL**

### **Regulated Analytes**



#### Ahmed Munshi

**Technical Laboratory Director** 

AMunshi

Smithers CTS Arizona LLC 734 W Highland Avenue, 2nd Floor Phoenix, AZ 85013 (602) 806-6930





Certificate: 7610



# CERTIFICATE OF ANALYSIS

License #: 00000020LCVT89602592

Cannabinoi	d Profile	Sample Prep	Sample Analysis
		Batch Date: 08/08/2024	Date: 08/09/2024
		SOP: 418.AZ	<b>SOP:</b> 417.AZ - HPLC
HPLC	Tested	Batch Number: 1773	Sample Weight: 1.016 g Volume: 10 mL

Analyte	LOD (mg/g)	LOQ (mg/g)	Dil.	Actual % (w/w)	mg/g	mg/serving	mg/package	Qualifier
CBC	0.003	0.010	1	ND	ND	ND	ND	
CBD	0.003	0.010	1	<loq< td=""><td><loq< td=""><td><loq< td=""><td><loq< td=""><td></td></loq<></td></loq<></td></loq<></td></loq<>	<loq< td=""><td><loq< td=""><td><loq< td=""><td></td></loq<></td></loq<></td></loq<>	<loq< td=""><td><loq< td=""><td></td></loq<></td></loq<>	<loq< td=""><td></td></loq<>	
CBDA	0.003	0.010	1	ND	ND	ND	ND	
CBDV	0.003	0.010	1	ND	ND	ND	ND	
CBG	0.003	0.010	1	0.006	0.064	0.260	2.598	
CBGA	0.003	0.010	1	ND	ND	ND	ND	
CBN	0.003	0.010	1	0.129	1.293	5.250	52.496	
d8-THC	0.003	0.010	1	ND	ND	ND	ND	
d9-THC	0.003	0.010	1	0.251	2.508	10.182	101.825	
THCA	0.003	0.010	1	ND	ND	ND	ND	
THCV	0.003	0.010	1	0.002	0.015	0.061	0.609	

Cannabinoid Totals	Actual % (w/w)	mg/g	mg/serving	mg/package	Qualifier
Total THC	0.251	2.508	10.182	101.825	
Total CBD	<loq< td=""><td><loq< td=""><td><loq< td=""><td><loq< td=""><td></td></loq<></td></loq<></td></loq<></td></loq<>	<loq< td=""><td><loq< td=""><td><loq< td=""><td></td></loq<></td></loq<></td></loq<>	<loq< td=""><td><loq< td=""><td></td></loq<></td></loq<>	<loq< td=""><td></td></loq<>	
Total Cannabinoids	0.388	3.880	15.753	157.528	Q3

Total THC = THC + (0.877 x THCA) and Total CBD = CBD + (0.877 x CBDA) ND = Not Detected, NT = Not Tested, <LOQ = Below Limit of Quantitation Serving Weight: 4.06 None; Servings/Package: 10

#### Ahmed Munshi

**Technical Laboratory Director** 

AMMunshi

Smithers CTS Arizona LLC 734 W Highland Avenue, 2nd Floor Phoenix, AZ 85013 (602) 806-6930



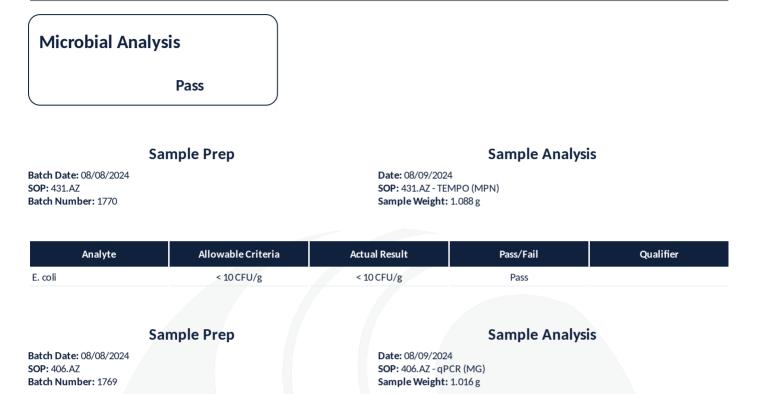


Certificate: 7610



## **CERTIFICATE OF ANALYSIS**

License #: 0000020LCVT89602592



AnalyteAllowable CriteriaActual ResultPass/FailQualifierSalmonellaNot Detected in One GramNot Detected in One GramPass

#### Ahmed Munshi

**Technical Laboratory Director** 

AMMunshi

Smithers CTS Arizona LLC 734 W Highland Avenue, 2nd Floor Phoenix, AZ 85013 (602) 806-6930





Limit

(ppm)

1000

410

2

5000

60

600

5000

5000

5000

1

1

1

1

1

1

1

1

1

(ppm)

ND

ND

ND

ND

ND

ND

ND

ND

ND

LOD / LOQ (ppm)

66 / 200

28 / 82

0.14 / 0.40

166 / 500

4/12

40 / 120

334 / 1000

334 / 1000

334 / 1000

Certificate: 7610

Analyte

Acetone

Benzene

Butanes

Ethanol

Ethyl acetate

Ethyl ether

Chloroform

Dichloromethane

Acetonitrile



# CERTIFICATE OF ANALYSIS

Qualifier

License #: 00000020LCVT89602592

Limit

(ppm)

5000

290

5000

3000

5000

5000

890

2170

1

1

1

1

1

1

1

1

(ppm)

ND

ND

ND

ND

ND

ND

ND

ND

Residual Solvents			Sample Prep			Sample Analysis					
				Batch Dat SOP: 405.	t <b>e:</b> 08/08/20 AZ	)24	Date: 08/08/2024 SOP: 405.AZ - HS-GC-MS				
HS-GC-MS	HS-GC-MS Pass		J	Batch Nu	<b>mber:</b> 1768		Sample	<b>Weight:</b> (	).050 g		
			_				_				
		- "	Action	Results					Action	Results	- 110

Analyte

Heptane

Hexanes

Methanol

Pentanes

Toluene

**Xylenes** 

Isopropyl acetate

2-Propanol (IPA)

LOD / LOQ (ppm)

334 / 1000

48/145

334 / 1000

200 / 600

334 / 1000

334 / 1000

60 / 178

290 / 868

Qualifier

Technical Laboratory Director

AMMunshi

Smithers CTS Arizona LLC 734 W Highland Avenue, 2nd Floor Phoenix, AZ 85013 (602) 806-6930





Certificate: 7610



# CERTIFICATE OF ANALYSIS

License #: 00000020LCVT89602592

Heavy Metal	c	Sample Prep	Sample Analysis		
		Batch Date: 08/12/2024 SOP: 428.AZ	Date: 08/12/2024 SOP: 428.AZ - ICP-MS		
ICP-MS	Pass	Batch Number: 1780	Sample Weight: 0.239 g Volume: 6 mL		

Analyte	LOD (ppm)	LOQ (ppm)	Dil.	Action Limit (ppm)	Results (ppm)	Qualifier
Arsenic	0.050	0.167	10	0.4	ND	
Cadmium	0.050	0.167	10	0.4	ND	
Lead	0.050	0.418	10	1	ND	
Mercury	0.050	0.084	10	0.2	ND	

Mycotoxin A	nalysis
LC-MS/MS	Pass

Sample Prep Batch Date: 08/09/2024 SOP: 432.AZ Batch Number: 1775

Sample Analysis

Date: 08/12/2024 SOP: 424.AZ - LC-MS/MS Sample Weight: 0.531 g Volume: 12.5 mL

Analyte	LOD (ppb)	LOQ (ppb)	Dil.	Action Limit (ppb)	Results (ppb)	Qualifier
Total Aflatoxins	3.77	9.42	1	20	ND	M2
Aflatoxin B1	3.77	9.42	1		ND	M2
Aflatoxin B2	3.77	9.42	1		ND	
Aflatoxin G1	3.77	9.42	1		ND	
Aflatoxin G2	3.77	4.71	1		ND	
Ochratoxin A	9.42	9.42	1	20	ND	I1, V1

#### Ahmed Munshi

Technical Laboratory Director

AMMunshi

Smithers CTS Arizona LLC 734 W Highland Avenue, 2nd Floor Phoenix, AZ 85013 (602) 806-6930







## Pesticides, Fungicides, and **Growth Regulators** Pass

LC-MS/MS

### **Sample Prep**

Batch Date: 08/09/2024 SOP: 432.AZ Batch Number: 1775



# **CERTIFICATE OF ANALYSIS**

License #: 0000020LCVT89602592

### **Sample Analysis**

Date: 08/12/2024 SOP: 424.AZ - LC-MS/MS Sample Weight: 0.531 g Volume: 12.5 mL

Analyte	LOD / LOQ (ppm)	Dil.	Action Limit (ppm)	Results (ppm)	Qualifier	Analyte	LOD / LOQ (ppm)	Dil.	Action Limit (ppm)	Results (ppm)	Qualifier
Abamectin B1a	0.078 / 0.235	1	0.5	ND	M2	Hexythiazox	0.157 / 0.471	1	1	ND	
Acephate	0.063 / 0.188	1	0.4	ND		Imazalil	0.031/0.094	1	0.2	ND	
Acetamiprid	0.031/0.094	1	0.2	ND		Imidacloprid	0.063 / 0.188	1	0.4	ND	
Aldicarb	0.063 / 0.188	1	0.4	ND		Kresoxim-methyl	0.063 / 0.188	1	0.4	ND	
Azoxystrobin	0.031/0.094	1	0.2	ND		Malathion	0.031/0.094	1	0.2	ND	
Bifenazate	0.031/0.094	1	0.2	ND	M2	Metalaxyl	0.031/0.094	1	0.2	ND	
Bifenthrin	0.031 / 0.094	1	0.2	ND		Methiocarb	0.031/0.094	1	0.2	ND	
Boscalid	0.063 / 0.188	1	0.4	ND		Methomyl	0.063 / 0.188	1	0.4	ND	
Carbaryl	0.031 / 0.094	1	0.2	ND		Myclobutanil	0.031/0.094	1	0.2	ND	
Carbofuran	0.031 / 0.094	1	0.2	ND		Naled	0.078 / 0.235	1	0.5	ND	
Chlorantraniliprole	0.031 / 0.094	1	0.2	ND		Oxamyl	0.157 / 0.471	1	1	ND	M1
Chlorfenapyr	0.157 / 0.471	1	1	ND		Paclobutrazol	0.063 / 0.188	1	0.4	ND	
Chlorpyrifos	0.031/0.094	1	0.2	ND		Permethrins	0.031/0.094	1	0.2	ND	
Clofentezine	0.031/0.094	1	0.2	ND		Phosmet	0.031/0.094	1	0.2	ND	
Cyfluthrin	0.157 / 0.471	1	1	ND		Piperonyl Butoxide	0.314 / 0.942	1	2	ND	
Cypermethrin	0.157 / 0.471	1	1	ND		Prallethrin	0.031/0.094	1	0.2	ND	
Daminozide	0.157 / 0.471	1	1	ND		Propiconazole	0.063 / 0.188	1	0.4	ND	
Diazinon	0.031/0.094	1	0.2	ND		Propoxur	0.031 / 0.094	1	0.2	ND	
Dichlorvos	0.016 / 0.047	1	0.1	ND		Pyrethrins	0.132 / 0.395	1	1	ND	
Dimethoate	0.031/0.094	1	0.2	ND		Pyridaben	0.031/0.094	1	0.2	ND	
Ethoprophos	0.031/0.094	1	0.2	ND		Spinosad	0.031/0.094	1	0.2	ND	
Etofenprox	0.063 / 0.188	1	0.4	ND		Spiromesifen	0.031 / 0.094	1	0.2	ND	
Etoxazole	0.031/0.094	1	0.2	ND		Spirotetramat	0.031/0.094	1	0.2	ND	
Fenoxycarb	0.031/0.094	1	0.2	ND		Spiroxamine	0.063 / 0.188	1	0.4	ND	
Fenpyroximate	0.063 / 0.188	1	0.4	ND		Tebuconazole	0.063 / 0.188	1	0.4	ND	
Fipronil	0.063 / 0.188	1	0.4	ND	11	Thiacloprid	0.031 / 0.094	1	0.2	ND	
Flonicamid	0.157 / 0.471	1	1	ND		Thiamethoxam	0.031 / 0.094	1	0.2	ND	
Fludioxonil	0.063 / 0.188	1	0.4	ND		Trifloxystrobin	0.031 / 0.094	1	0.2	ND	

#### Ahmed Munshi

**Technical Laboratory Director** 

AMMunshi

**Smithers CTS Arizona LLC** 734 W Highland Avenue, 2nd Floor Phoenix, AZ 85013 (602) 806-6930







## CERTIFICATE OF ANALYSIS

License #: 0000020LCVT89602592

Certificate: 7610

## **Qualifier Legend**

- B1 The target analyte detected in the calibration is at or above the limit of quantitation, but the sample result for potency testing, is below the limit of quantitation.
- B2 The target analyte detected in the calibration blank, or the method blank is at or above the limit of quantitation, but the sample result when testing for pesticides, fungicides, herbicides, growth regulators, heavy metals, or residual solvents, is below the maximum allowable concentration for the analyte.
- D1 The limit of quantitation and the sample results were adjusted to reflect sample dilution.
- 1 The relative intensity of a characteristic ion in a sample analyte exceeded the acceptance with respect to the reference spectra, indicating interference.
- When testing for pesticides, fungicides, herbicides, growth regulators, heavy metals, or residual solvents, the percent recovery of a laboratory control sample is greater than the acceptance limits, but the sample's target analytes were not detected above the maximum allowable concentrations for the analytes in the sample.
- M1 The recovery from the matrix spike was high, but the recovery from the laboratory control sample was within acceptance criteria.
- M2 The recovery from the matrix spike was low, but the recovery from the laboratory control sample was within acceptance criteria.
- M3 The recovery from the matrix spike was unusable because the analyte concentration was disproportionate to the spike level, but the recovery from the laboratory control sample was within acceptance criteria.
- M4 The analysis of a spiked sample required a dilution such that the spike recovery calculation does not provide useful information, but the recovery from the associated laboratory control sample was within acceptance criteria.
- M5 The analyte concentration was determined by the method of standard addition, in which the standard is added directly to the aliquots of the analyzed sample.
- M6 A description of the variance is described in the final report of testing according to R9-17-404.06(B)(3)(d)(ii).
- **Q1** Sample integrity was not maintained.
- Q2 The sample is heterogeneous, and sample homogeneity could not be readily achieved using routine laboratory practices.
- Q3 Testing result is for informational purposes only and cannot be used to satisfy dispensary testing requirements in R9-17-317.01(A) or labeling requirem
- R1 The relative percent difference for the laboratory control sample and duplicate exceeded the limit, but the recovery was within acceptance criteria.
- R2 The relative percent difference for a sample and duplicate exceeded the limit.
- V1 The recovery from continuing calibration verification standards exceeded the acceptance limits, but the sample's target analytes were not detected above the maximum allowable for the analytes in the sample.

#### Cultivated By: 00000057DCHF00477864 Manufactured By: 00000116DCJL00597353

Disclaimer: Using marijuana during pregnancy could cause birth defects or other health issues to your unborn child.

#### Ahmed Munshi

**Technical Laboratory Director** 

AMMunshi

Smithers CTS Arizona LLC 734 W Highland Avenue, 2nd Floor Phoenix, AZ 85013 (602) 806-6930







### **CERTIFICATE OF ANALYSIS** License #: 00000020LCVT89602592

Certificate: 7610

Notes: Rush compliance sample

Ahmed Munshi

**Technical Laboratory Director** 

AMMunshi

Smithers CTS Arizona LLC 734 W Highland Avenue, 2nd Floor Phoenix, AZ 85013 (602) 806-6930









## CERTIFICATE OF ANALYSIS

License #: 0000020LCVT89602592

## iLava Hybrid Blend Delta 9 Distillate

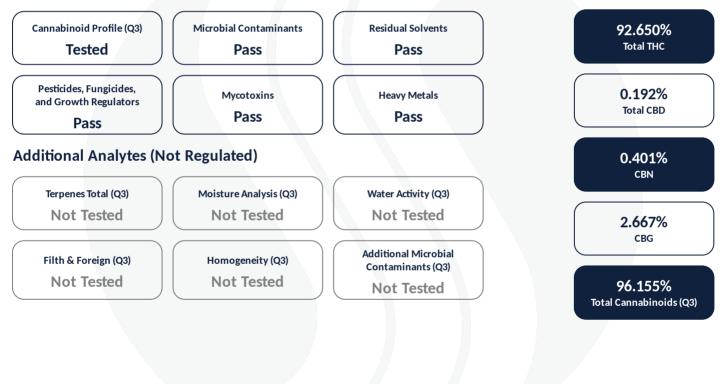
Batch #: 240503-002SG Strain: Hybrid Blend Parent Batch #: Production Method: Alcohol Harvest Date: 02/10/2024 Received: 05/09/2024

Sample ID: 2405SMAZ0644.1969 Amount Received: 13.9 g Sample Type: Distillate Sample Collected: 05/09/2024 10:07:00 Manufacture Date: 04/25/2024 Published: 05/15/2024



# **COMPLIANCE FOR RETAIL**

### **Regulated Analytes**



#### Ahmed Munshi

Technical Laboratory Director

AMMunshi

Smithers CTS Arizona LLC 734 W Highland Avenue, 2nd Floor Phoenix, AZ 85013 (602) 806-6930









# CERTIFICATE OF ANALYSIS

License #: 00000020LCVT89602592

, Cannahinoi	d Profile	Sample Prep	Sample Analysis
Cannabinoid Profile HPLC Tested		Batch Date: 05/09/2024 SOP: 418.AZ Batch Number: 1347	<b>Date:</b> 05/10/2024 <b>SOP:</b> 417.AZ - HPLC <b>Sample Weight:</b> 0.043 g <b>Volume:</b> 40 mL

LOD (mg/g)	LOQ (mg/g)	Dil.	Actual % (w/w)	mg/g	Qualifier
0.300	0.909	1	ND	ND	
0.300	0.909	1	0.192	1.921	
0.300	0.909	1	ND	ND	
0.300	0.909	1	ND	ND	
0.300	0.909	1	2.667	26.672	
0.300	0.909	1	ND	ND	
0.300	0.909	1	0.401	4.007	
0.300	0.909	1	ND	ND	
0.300	0.909	1	92.650	926.495	
0.300	0.909	1	ND	ND	
0.300	0.909	1	0.246	2.460	
	0.300 0.300 0.300 0.300 0.300 0.300 0.300 0.300 0.300 0.300 0.300	0.300         0.909           0.300         0.909           0.300         0.909           0.300         0.909           0.300         0.909           0.300         0.909           0.300         0.909           0.300         0.909           0.300         0.909           0.300         0.909           0.300         0.909           0.300         0.909           0.300         0.909           0.300         0.909           0.300         0.909	0.300         0.909         1           0.300         0.909         1           0.300         0.909         1           0.300         0.909         1           0.300         0.909         1           0.300         0.909         1           0.300         0.909         1           0.300         0.909         1           0.300         0.909         1           0.300         0.909         1           0.300         0.909         1           0.300         0.909         1           0.300         0.909         1           0.300         0.909         1	0.300         0.909         1         ND           0.300         0.909         1         0.192           0.300         0.909         1         ND           0.300         0.909         1         ND           0.300         0.909         1         ND           0.300         0.909         1         ND           0.300         0.909         1         2.667           0.300         0.909         1         ND           0.300         0.909         1         0.401           0.300         0.909         1         ND           0.300         0.909         1         ND	0.300         0.909         1         ND         ND           0.300         0.909         1         0.192         1.921           0.300         0.909         1         ND         ND           0.300         0.909         1         ND         ND

Cannabinoid Totals	Actual % (w/w)	mg/g	Qualifier
Total THC	92.650	926.495	
Total CBD	0.192	1.921	
Total Cannabinoids	96.155	961.554	Q3

Total THC = THC + (0.877 x THCA) and Total CBD = CBD + (0.877 x CBDA) ND = Not Detected, NT = Not Tested, <LOQ = Below Limit of Quantitation

Ahmed Munshi

**Technical Laboratory Director** 

AMMunshi

Smithers CTS Arizona LLC 734 W Highland Avenue, 2nd Floor Phoenix, AZ 85013 (602) 806-6930





Certificate: 6026



## **CERTIFICATE OF ANALYSIS**

License #: 0000020LCVT89602592

Microbial An	alysis Pass						
Batch Date: 05/09/2024 SOP: 431.AZ Batch Number: 1344	Sample Prep	Sample Analysis Date: 05/10/2024 SOP: 431.AZ - TEMPO (MPN) Sample Weight: 1.098 g					
Analyte	Allowable Criteria	Actual Result	Pass/Fail	Qualifier			
E. coli	< 100 CFU/g	< 100 CFU/g	Pass				
Batch Date: 05/09/2024 SOP: 406.AZ Batch Number: 1343	Sample Prep Allowable Criteria	Date: 05/10/2024 SOP: 406.AZ - qPCR Sample Weight: 1.0 Actual Result		S Qualifier			
Analyte Salmonella	Not Detected in One Gram	Not Detected in One Gram	Pass	Quaimer			
Batch Date: 05/09/2024 SOP: 406.AZ Batch Number: 1343	Sample Prep	<b>Date:</b> 05/10/2024 <b>SOP:</b> 406.AZ - qPCR <b>Sample Weight:</b> 1.03	Sample Analysi	s			
Analyte	Allowable Criteria	Actual Result	Pass/Fail	Qualifier			
Aspergillus flavus	Not Detected in One Gram	Not Detected in One Gram	Pass				
Aspergillus fumigatus	Not Detected in One Gram	Not Detected in One Gram	Pass				



Not Detected in One Gram

Not Detected in One Gram

#### Ahmed Munshi

Aspergillus niger

Aspergillus terreus

**Technical Laboratory Director** 

AMMunshi

Smithers CTS Arizona LLC 734 W Highland Avenue, 2nd Floor Phoenix, AZ 85013 (602) 806-6930

Pass

Pass



The product associated with this COA has been tested by Smithers CTS Arizona LLC, using validated state certified testing methodologies as required by Arizona state law. Testing results were obtained according to Smithers' quality assurance plan and requirements found in R9-17-404.03 and R9-17-404.04. This COA is governed by the terms and conditions listed on: https://www.smithers.com/arizona-terms-conditions

Not Detected in One Gram

Not Detected in One Gram





# CERTIFICATE OF ANALYSIS

License #: 00000020LCVT89602592

Certificate: 6026

Residual Solvents		Sample Prep	Sample Analysis	Sample Analysis			
Residual Solv	CIILS	Batch Date: 05/14/2024 SOP: 405.AZ	<b>Date:</b> 05/15/2024 <b>SOP:</b> 405.AZ - HS-GC-MS				
HS-GC-MS	Pass	Batch Number: 1363	Sample Weight: 0.053 g				

Analyte	LOD / LOQ (ppm)	Dil.	Action Limit (ppm)	Results (ppm)	Qualifier	Analyte	LOD / LOQ (ppm)	Dil.	Action Limit (ppm)	Results (ppm)	Qualifier
Acetone	62 / 189	1	1000	ND		Heptane	315 / 943	1	5000	ND	
Acetonitrile	26 / 77	1	410	ND		Hexanes	45 / 137	1	290	ND	
Benzene	0.13 / 0.38	1	2	ND		lsopropyl acetate	315 / 943	1	5000	ND	
Butanes	157 / 472	1	5000	ND		Methanol	189 / 566	1	3000	ND	
Chloroform	4/11	1	60	ND		Pentanes	315 / 943	1	5000	ND	
Dichloromethane	38 / 113	1	600	ND		2-Propanol (IPA)	315 / 943	1	5000	ND	
Ethanol	315 / 943	1	5000	ND		Toluene	57 / 168	1	890	ND	
Ethyl acetate	315 / 943	1	5000	ND		Xylenes	274/819	1	2170	ND	
Ethyl ether	315 / 943	1	5000	ND							

Ahmed Munshi

**Technical Laboratory Director** 

AMMunshi

Smithers CTS Arizona LLC 734 W Highland Avenue, 2nd Floor Phoenix, AZ 85013 (602) 806-6930





Certificate: 6026



# CERTIFICATE OF ANALYSIS

License #: 0000020LCVT89602592

Heavy Metals		Sample Prep	Sample Analysis				
ficary frictais		Batch Date: 05/09/2024	Date: 05/10/2024				
		<b>SOP:</b> 428.AZ	<b>SOP:</b> 428.AZ - ICP-MS				
ICP-MS	Pass	Batch Number: 1350	Sample Weight: 0.232 g				
	1 455		Volume: 6 mL				

Analyte	LOD (ppm)	LOQ (ppm)	Dil.	Action Limit (ppm)	Results (ppm)	Qualifier
Arsenic	0.017	0.172	10	0.4	ND	
Cadmium	0.017	0.172	10	0.4	ND	
Lead	0.017	0.431	10	1	ND	
Mercury	0.017	0.086	10	0.2	ND	

Mycotoxin A	nalysis
LC-MS/MS	Pass

Sample Prep Batch Date: 05/10/2024 SOP: 432.AZ Batch Number: 1352

Sample Analysis

Date: 05/13/2024 SOP: 424.AZ - LC-MS/MS Sample Weight: 0.550 g Volume: 12.5 mL

Analyte	LOD (ppb)	LOQ (ppb)	Dil.	Action Limit (ppb)	Results (ppb)	Qualifier
Total Aflatoxins	3.64	9.09	1	20	ND	R1
Aflatoxin B1	3.64	9.65	1		ND	11
Aflatoxin B2	3.64	9.65	1		ND	I1, R1
Aflatoxin G1	3.64	9.65	1		ND	
Aflatoxin G2	3.64	4.83	1		ND	
Ochratoxin A	9.09	9.65	1	20	ND	I1, R1

#### Ahmed Munshi

**Technical Laboratory Director** 

AMMunshi

Smithers CTS Arizona LLC 734 W Highland Avenue, 2nd Floor Phoenix, AZ 85013 (602) 806-6930







## Pesticides, Fungicides, and **Growth Regulators** Pass

LC-MS/MS

### **Sample Prep**

Batch Date: 05/10/2024 SOP: 432.AZ Batch Number: 1352



**Sample Analysis** 

SOP: 424.AZ - LC-MS/MS

Sample Weight: 0.550 g

Date: 05/13/2024

Volume: 12.5 mL

# **CERTIFICATE OF ANALYSIS**

License #: 0000020LCVT89602592

Analyte	LOD / LOQ (ppm)	Dil.	Action Limit (ppm)	Results (ppm)	Qualifier	Analyte	LOD / LOQ (ppm)	Dil.	Action Limit (ppm)	Results (ppm)	Qualifier
Abamectin B1a	0.075 / 0.227	1	0.5	ND	11	Hexythiazox	0.152 / 0.455	1	1	ND	M2
Acephate	0.061/0.182	1	0.4	ND		Imazalil	0.030 / 0.091	1	0.2	ND	
Acetamiprid	0.030 / 0.091	1	0.2	ND		Imidacloprid	0.061/0.182	1	0.4	ND	
Aldicarb	0.061/0.182	1	0.4	ND	M2	Kresoxim-methyl	0.061/0.182	1	0.4	ND	
Azoxystrobin	0.030 / 0.091	1	0.2	ND		Malathion	0.030 / 0.091	1	0.2	ND	
Bifenazate	0.030 / 0.091	1	0.2	ND		Metalaxyl	0.030/0.091	1	0.2	ND	
Bifenthrin	0.030 / 0.091	1	0.2	ND	M2	Methiocarb	0.030 / 0.091	1	0.2	ND	M2
Boscalid	0.061 / 0.182	1	0.4	ND	M2	Methomyl	0.061/0.182	1	0.4	ND	
Carbaryl	0.030 / 0.091	1	0.2	ND		Myclobutanil	0.030 / 0.091	1	0.2	ND	M2
Carbofuran	0.030 / 0.091	1	0.2	ND		Naled	0.075 / 0.227	1	0.5	ND	M2
Chlorantraniliprole	0.030 / 0.091	1	0.2	ND		Oxamyl	0.152 / 0.455	1	1	ND	
Chlorfenapyr	0.152 / 0.455	1	1	ND	l1, M2	Paclobutrazol	0.061/0.182	1	0.4	ND	I1, M2
Chlorpyrifos	0.030 / 0.091	1	0.2	ND		Permethrins	0.030/0.091	1	0.2	ND	M2
Clofentezine	0.030 / 0.091	1	0.2	ND	M2	Phosmet	0.030/0.091	1	0.2	ND	
Cyfluthrin	0.152 / 0.455	1	1	ND		Piperonyl Butoxide	0.303 / 0.909	1	2	ND	
Cypermethrin	0.152 / 0.455	1	1	ND	M2	Prallethrin	0.030 / 0.091	1	0.2	ND	
Daminozide	0.152 / 0.455	1	1	ND		Propiconazole	0.061/0.182	1	0.4	ND	
Diazinon	0.030 / 0.091	1	0.2	ND		Propoxur	0.030 / 0.091	1	0.2	ND	
Dichlorvos	0.015 / 0.045	1	0.1	ND		Pyrethrins	0.127 / 0.381	1	1	ND	
Dimethoate	0.030 / 0.091	1	0.2	ND		Pyridaben	0.030 / 0.091	1	0.2	ND	M2
Ethoprophos	0.030 / 0.091	1	0.2	ND		Spinosad	0.030/0.091	1	0.2	ND	
Etofenprox	0.061/0.182	1	0.4	ND		Spiromesifen	0.030 / 0.091	1	0.2	ND	
Etoxazole	0.030 / 0.091	1	0.2	ND		Spirotetramat	0.030 / 0.091	1	0.2	ND	
Fenoxycarb	0.030 / 0.091	1	0.2	ND		Spiroxamine	0.061/0.182	1	0.4	ND	
Fenpyroximate	0.061/0.182	1	0.4	ND		Tebuconazole	0.061 / 0.182	1	0.4	ND	
Fipronil	0.061/0.182	1	0.4	ND		Thiacloprid	0.030 / 0.091	1	0.2	ND	
Flonicamid	0.152 / 0.455	1	1	ND		Thiamethoxam	0.030 / 0.091	1	0.2	ND	
Fludioxonil	0.061/0.182	1	0.4	ND	M2	Trifloxystrobin	0.030 / 0.091	1	0.2	ND	

#### Ahmed Munshi

**Technical Laboratory Director** 

AMMunshi

**Smithers CTS Arizona LLC** 734 W Highland Avenue, 2nd Floor Phoenix, AZ 85013 (602) 806-6930







## CERTIFICATE OF ANALYSIS

License #: 0000020LCVT89602592

Certificate: 6026

## **Qualifier Legend**

- B1 The target analyte detected in the calibration is at or above the limit of quantitation, but the sample result for potency testing, is below the limit of quantitation.
- B2 The target analyte detected in the calibration blank, or the method blank is at or above the limit of quantitation, but the sample result when testing for pesticides, fungicides, herbicides, growth regulators, heavy metals, or residual solvents, is below the maximum allowable concentration for the analyte.
- D1 The limit of quantitation and the sample results were adjusted to reflect sample dilution.
- 1 The relative intensity of a characteristic ion in a sample analyte exceeded the acceptance with respect to the reference spectra, indicating interference.
- When testing for pesticides, fungicides, herbicides, growth regulators, heavy metals, or residual solvents, the percent recovery of a laboratory control sample is greater than the acceptance limits, but the sample's target analytes were not detected above the maximum allowable concentrations for the analytes in the sample.
- M1 The recovery from the matrix spike was high, but the recovery from the laboratory control sample was within acceptance criteria.
- M2 The recovery from the matrix spike was low, but the recovery from the laboratory control sample was within acceptance criteria.
- M3 The recovery from the matrix spike was unusable because the analyte concentration was disproportionate to the spike level, but the recovery from the laboratory control sample was within acceptance criteria.
- M4 The analysis of a spiked sample required a dilution such that the spike recovery calculation does not provide useful information, but the recovery from the associated laboratory control sample was within acceptance criteria.
- M5 The analyte concentration was determined by the method of standard addition, in which the standard is added directly to the aliquots of the analyzed sample.
- M6 A description of the variance is described in the final report of testing according to R9-17-404.06(B)(3)(d)(ii).
- **Q1** Sample integrity was not maintained.
- Q2 The sample is heterogeneous, and sample homogeneity could not be readily achieved using routine laboratory practices.
- Q3 Testing result is for informational purposes only and cannot be used to satisfy dispensary testing requirements in R9-17-317.01(A) or labeling requirem
- R1 The relative percent difference for the laboratory control sample and duplicate exceeded the limit, but the recovery was within acceptance criteria.
- R2 The relative percent difference for a sample and duplicate exceeded the limit.
- V1 The recovery from continuing calibration verification standards exceeded the acceptance limits, but the sample's target analytes were not detected above the maximum allowable for the analytes in the sample.

### Cultivated By:

#### Manufactured By:

Disclaimer: Using marijuana during pregnancy could cause birth defects or other health issues to your unborn child.

#### Ahmed Munshi

**Technical Laboratory Director** 

AMMunshi

Smithers CTS Arizona LLC 734 W Highland Avenue, 2nd Floor Phoenix, AZ 85013 (602) 806-6930







### **CERTIFICATE OF ANALYSIS** License #: 0000020LCVT89602592

Certificate: 6026

Notes: Distribution Chain: Forever 46 LLC ; Point of Intended Sale: Forever 46 LLC, 46 Wellness LLC

Ahmed Munshi

**Technical Laboratory Director** 

AMMunshi

Smithers CTS Arizona LLC 734 W Highland Avenue, 2nd Floor Phoenix, AZ 85013 (602) 806-6930

